

这些前期

Hua Medicine 2024 Interim Results Presentation August 2024

Disclaimer



This document may contain statements that constitute "forward-looking statements", including, but not limited to, statements relating to the implementation of strategic initiatives, and other statements relating to our future business development and economic performance.

While these forward-looking statements represent our judgments and future expectations concerning the development of our business, a number of risks, uncertainties and other statutory requirements may render actual developments and results to differ materially from our expectations.

These factors include, but are not limited to, (1) general market, macro-economy, governmental and regulatory trends, (2) movements in local and international securities markets, currency exchange rates and interest rates, (3) competitive pressures, (4) technological developments, (5) changes in the financial position or creditworthiness of our customers, partners, vendors obligors and counterparts, and changes in the developments in the markets in which they operate, (6) legislative or regulatory developments, (7) management changes and changes to our business group structure and (8) other key factors that may adversely affect our business and financial model.

We are not under any obligation to (and expressly disclaim any such obligations to) update or alter forward-looking statements whether as a result of new information, future events, or otherwise.

This material may not be reproduced, distributed or transmitted to any other person or incorporated in any way into another document or other material without the prior written consent of us.

This document is not:

(a) an offer of securities for sale in Hong Kong or elsewhere; or

(b) an invitation to enter into an agreement to acquire, dispose of, subscribe for or underwrite securities; or related to the issue of any securities.

All documents and conference contents are for institutional investors, no unauthorized audio and video recordings and may not be directly or indirectly reproduced even modified, redistributed or forwarded to any other person and may not be published in whole or in part for any purpose.

For the accuracy and completeness of the context, references to information related to products launched in China, especially label or requirements, should follow the relevant documents approved by the Chinese regulatory authorities.

The abovementioned information should not be interpreted as a recommendation or promotion of any drug or treatment regimen, nor should it substitute for the medical advice of any healthcare professional. Please consult a healthcare professional for any matters related to medical treatment.



Company Overview

Commercialization of HuaTangNing





2,100+

HuaTangNing was prescribed in over 2,100 hospitals and over 2,900 pharmacies, compared with 143 hospital and 1,080 pharmacies in the first half of 2023.

1,150,000

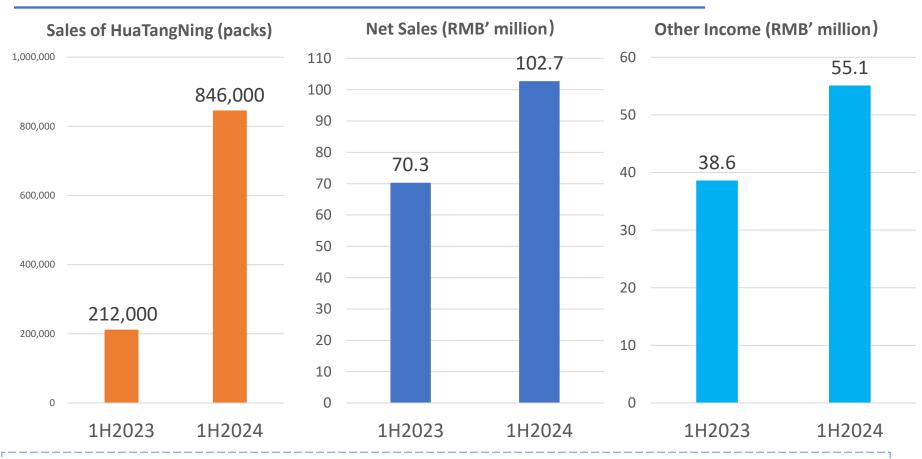
Driven by the acceleration of increased hospital entries, sales of HuaTangNing in the first half of 2024 reached 846,000 packs. 1,150,000 packs sold since the first commercial launch in Oct 2022.



A good drug safety profile for HuaTangNing has been observed since its commercial launch in October 2022 – a time span of over 20 months and approximately 100,000 patient exposure.

Business Overview





- Represents the first reporting period in which HuaTangNing was sold under NRDL, effective January 1, 2024
- Despite a 64.1% drop in price from RMB420 / pack (out-of pocket price) to RMB150.92 / pack (under the NRDL), net sales increased by 46% for the reporting period, with sales volume increasing almost 4x. Net sales are expected to continue to grow in 2H2024.

2nd Generation GKA in Phase I in the US



- > Focusing on Western markets (the majority of patients with obesity) and consistent with Western patients' drug use habits
- Transformative solution for obesity and diabetes: Potential to restore impaired glucose homeostasis, improve β-cell function, elicit even higher GLP-1 release than Dorzagliatin, seek diabetes prevention and remission





HMM0601

Study Summary	Study Start	Study Completion (estimated)	Progress	
The primary objective of this study is to evaluate the long-term safety of Dorzagliatin in a larger population of type 2 diabetes mellitus patients by collecting the post-marketing clinical safety data of Dorzagliatin.	2023/12/30	2026/4/30	1368/2000	
HMM0701				
Study Summary	Study Start	Study Completion (estimated)	Progress	
The primary objective of this study is to evolore				

2023/9/30

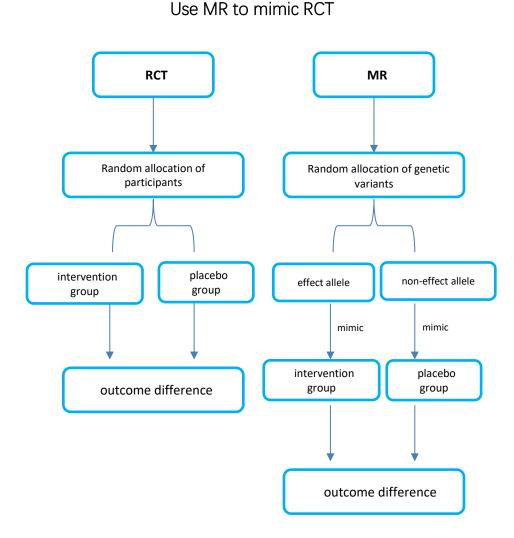
2026/6/30

The primary objective of this study is to explore dorzagliatin's clinical beneficial effects on the improvement of glucose homeostasis, cognitive function and diabetes remission

102/380

Mendelian Randomization





Strong evidence of causation Systematic review of RCTs RCT Mendelian randomisation Very weak evidence of causation Very weak interface

- Mendelian randomization is a causal inference method based on genetic variation—it utilizes the impact of randomly assigned genotypes on phenotypes in nature to infer the influence of biological factors on diseases
- MR studies are now increasingly applied to infer health effects of medications by analyzing variants located in the gene targeted by the drug
- In evidence-based medicine, the evidence level of Mendelian randomization is very high, second only to randomized controlled trials



For every one-unit decrease in HbA1c due to GK activation

- the risk of coronary artery disease (CAD) is reduced to 0.38 times the original risk
- the risk of heart failure (HF) is reduced to 0.54 times the original risk

Exposure	Outcome	Case/control	OR (95% CI)	Р
Main analysis	CAD	122733/424528	0.38 (0.29, 0.51)	8.77×10^{-11}
Genetically proxied GK activation (per	HF	47309/930014	0.54 (0.41, 0.73)	3.55×10 ⁻⁵
1% lower HbA _{1c}) instrumented by 17	PAD	7098/206541	1.17 (0.59, 2.33)	0.659
SNPs	Stroke	40585/ 406111	0.96 (0.68, 1.35)	0.810
Sensitivity analysis	CAD	122733/424528	0.43 (0.26, 0.71)	0.001
Genetically proxied GK activation (per	HF	47309/930014	0.56 (0.31, 1.02)	0.056
1% lower HbA _{1c}) instrumented by 2	PAD	7098/206541	0.89 (0.14, 5.79)	0.901
SNPs	Stroke	40585/ 406111	0.92 (0.38, 2.23)	0.857
		0.00 0.50 1.00 1.50 2.00		

Fig. 2 Associations of genetically proxied GK activation with risks of CAD, HF, PAD and stroke. The population was restricted to European ancestry. All estimations were based on the inverse variance weighted method. 1% lower HbA_{1c} equals to 11 mmol/mol lower. OR, odds ratio; CI, confidence interval; GK, glucokinase; SNP, single-nucleotide polymorphism; CAD, coronary artery disease; HF, heart failure; PAD, peripheral arterial disease

GKA Reduce Risk of Dyslipidaemia



- Impaired GK-GKRP interaction significantly increased TG, LDL-C and ApoB levels, increased HDL-C level. In contrast, GK activation did not worsen lipid profiles and slightly decreased TG and increased HDL-C level.
- Hypertriglyceridemia observed in previous clinical trials with some GKAs are most probably due to unexpected impaired GK-GKRP interaction during GK activation

Exposure	Outcome	Beta (95% CI)		Р
Impaired GK-GKRP	Triglycerides	3.66 (3.52, 3.80)	1	$<2.2 \times 10^{-308}$
interaction (per 1mmol/L lower FPG)	LDL-C	1.23 (1.08, 1.38)	\uparrow	5.13×10^{-60}
	HDL-C	-0.16 (-0.30, -0.03)	\checkmark	0.018
	ApoB	1.76 (1.61, 1.90)	↑	1.93×10^{-121}
GK activation	Triglycerides	-0.17 (-0.31, -0.02)	\checkmark	0.025
(per 1mmol/L lower FPG)	LDL-C	-0.00 (-0.13, 0.12)	_	0.971
	HDL-C	0.09 (0.02, 0.16)	\uparrow	0.007
	ApoB	-0.05 (-0.19, 0.09)	\checkmark	0.483

More Study Will Be Launched



Using Mendelian randomization to provide more comprehensive evidence of the benefits of GKA drugs on diabetic complications, and provide direction for the development of new indications

Microvascular

Conventional complications

- Cardiovascular diseases
- Renal diseases
- Neuropathy related diseases
- Eye related diseases
- Foot related diseases
- Skin related diseases
- Oral diseases

Emerging complications

- Neurodegenerative diseases
- Different types of cancers

Eye

High blood glucose and high blood pressure can damage eye blood vessels, causing retinopathy, cataracts and glaucoma

Kidney

High blood pressure damages small blood vessels and excess blood glucose overworks the kidneys, resulting in nephropathy.

Neuropathy

Hyperglycemia damages nerves in the peripheralnervous system. This may result in pain and/or numbness. Feet wounds may go undetected, get infected and lead to gangrene.

Macrovascular

Brain

Increased risk of stroke and cerebrovascular disease, including transient ischemic attack, cognitive impairment, etc.

Heart

High blood pressure and insulin resistance increase risk of coronary heart disease

Extremities

Peripheral vascular disease results from narrowing of blood vessels increasing the risk for reduced or lack of blood flow in legs. Feet wounds are likely to heal slowly contributing to gangrene and other complications.

Hua Medicine R&D Pipeline



Product and Pipeline	Indication	Discovery (Pre-clinical –Phase II)	Development (Phase III)	Commercialization
	T2D -Drug Naïve			
	T2D -Metformin Tolerated			
Dorzagliatin	RWE study for Diabetes Remission			
	Diabetes Prevention		(a). ⁹ %	
	Neurodegeneration			
Dorzagliatin and Metformin FDC	T2D			
Dorzagliatin + Empagliflozir	n DKD			
Dorzagliatin + Sitagliptin	T2D			
Dorzagliatin add on to GLP1RA	T2D and Obesity			
Dorzagliatin add on to Insulin	T1D			(o. ⁶ • • •
2 nd Generation GKA	Metabolic Disease			
mGLUR5 NAM –	PD-LID			
	Drug Addiction			
GK NAM	Metabolic Disease		1997 - 1997 - 1997 - 1997 - 1997 - 1997 - 1997 - 1997 - 1997 - 1997 - 1997 - 1997 - 1997 - 1997 - 1997 - 1997 -	

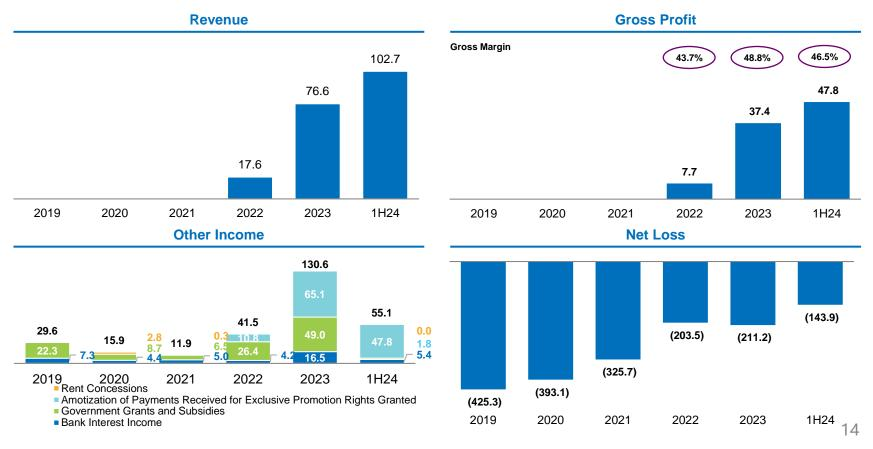


Financial Section

Revenue and Profit



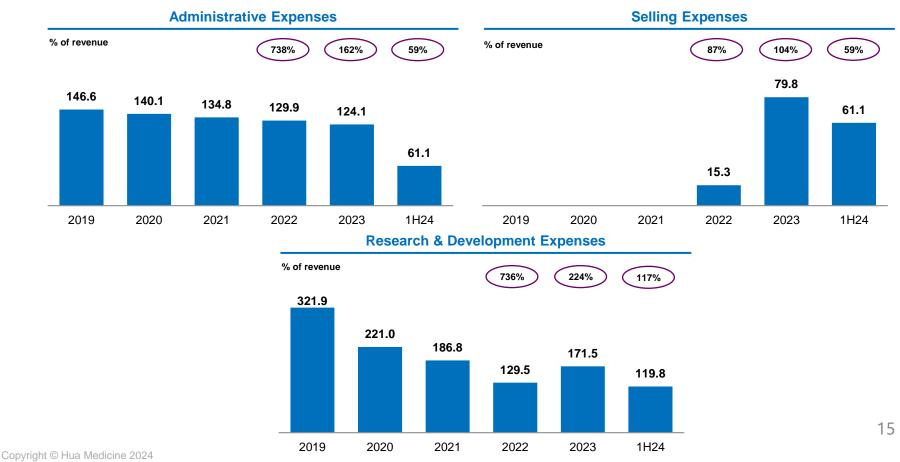
- Total sales revenue in the first half of 2024 reached RMB102.7 million, representing a 46% increase over the first half of 2023.
- Gross margin decreased by 2.3% as compared to 48.8% for 2023, which was a result of entering the NRDL effective January 1, 2024.
- Other income increased by RMB16.5 million to RMB 55.1 million for the six months ended June 30, 2024 from RMB38.6 million for the six months ended June 30, 2023.



Key Operational Expense



- Administrative expenses increased by RMB7.1 million to RMB61.1 million for the six months ended June 30, 2024 from RMB54 million for the six months ended June 30, 2023.
- Selling expenses increased to RMB61.1million for the six months ended June 30, 2024 from RMB52.9 million for the six months ended June 30, 2023.
- R&D expenses increased by RMB 48.8 million to RMB119.8 million for the six months ended June 30, 2024 from RMB71 million for the six months ended June 30, 2023.



Cashflow and Balance



- Cash balance remained at a healthy level. Bank balances and cash position was approximately RMB1,338.8 million as of June 30,2024.
- The primary use of our cash was to fund our research and development activities, manufacturing activities, regulatory and other clinical trial costs, and related supporting administration. Our prepayments and other current assets, accounts payable and other payables balances were affected by the timing of vendor invoicing and payments.

